

Speech Room News LANGUAGE-BUILDING GIFT GUIDES

DECEMBER 2023



12M-24M



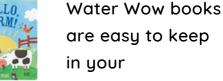














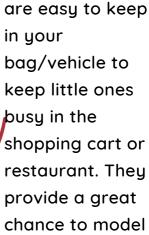




















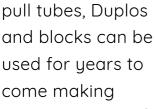












Open ended toys like ring stackers,

them a great investment while uour child is still young.



















SHOP NOW!

Building language with Toys

For your 12-24 month old child, focus on play that encourages acting out home routines like caring for a baby or cooking food. Your child's first pretend play will be acting out what they see at home in daily routines.

SHOP THE GUIDES



I'm Jenna, MA, CCC-SLP, a speech-language pathologist and mom of two. I love using toys to build speech and language skills and encouraging parents to do the same at home!

2Y-3Y



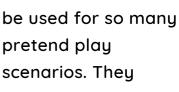












Sheer scarves can



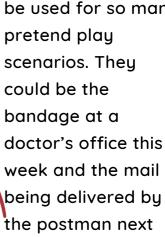


























Magentic tile building naturally encourages creativity and teamwork. It provides opportunities to work on language concepts such as describing, positional concepts, and cause/effect relationships.











week!





























SHOP NOW!

Building language with Toys

Put emphasis on expanding the phrases that your 2 and 3 year old uses. Model new vocabulary that includes verbs and positional concepts when you play with them. Toys that encourage pretend play help them practice back and forth conversations and give you the chance to model.

SHOP THE GUIDES



I'm Jenna, MA, CCC-SLP, a speech-language pathologist and mom of two. I love using toys to build speech and language skills and encouraging parents to do the same at home!

TheSpeechRoomNews.com

4Y-5Y



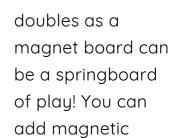












An easel that





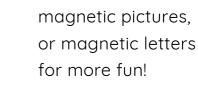












gear toys,

Taking photos and sharing them with others not only encourages a lifelong hobby of photography, but it promotes a lot of language skills.

(explaining, describing, and answering questions.)



































SHOP NOW!

Building language with Toys

Your 4 and 5 year olds are starting to create a plan and then execute it during play. This planning stage can elicit a lot of language. Model skills like assigning roles (cashier, shopper) and setting up the scene (making a grocery store) before playing!

I'm Jenna, MA, CCC-SLP, a speech-language pathologist and mom of two. I love using toys to build speech and language skills and encouraging parents to do the same at home!

SHOP THE GUIDES

6Y-8Y



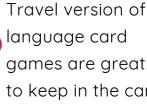


























language skills!













Try paint by sticker books for a nice downtime activity. They require attention to detail and some nice inferencing skills while waiting to see details of the. picture.





































SHOP NOW!

Building language with Toys

Your 6 to 8 year old might be asking for technology this year. Try pairing something physical like a climbing rope with an action camera (they make kid versions now) and encourage some film making! Take before/after photos of rock tumbling! These are great alternatives to traditional screen-time gifts.

I'm Jenna, MA, CCC-SLP, a speech-language pathologist and mom of two. I love using toys to build speech and language skills and encouraging parents to do the same at home!

SHOP THE GUIDES

STOCKING STUFFERS

FODDLERS







































KIDS





































SHOP THE GUIDES

ADULTS







































